
## Ek hi ball mein hat-trick nikalo.

Large, mid aur small companies ka labh uthalo.

# **AXIS** Flexi Cap Fund^^

(An open ended dynamic equity scheme investing across large cap, mid cap, small cap stocks.)



AXIS MUTUAL FUND

January 2021

#### **About the Fund**

Axis Flexi Cap Fund^ seeks to invest across the market cap spectrum in high conviction ideas with improved riskadjusted return characteristics. The fund manager looks for stocks that are expected to report faster growth relative to the benchmark.

The fund as such is sector agnostic and focuses on a bottom up approach to invest in stocks that are at an inflection point such as market share gain, industry consolidation, sunrise industries, improved management focus and capital allocation or regulatory & policy changes.

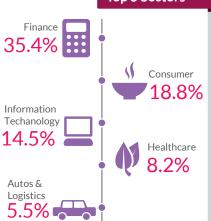
#### Current market cap split

(% NAV)



LARGECAP MIDCAP SMALLCAP

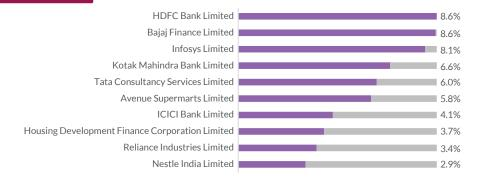
#### **Top 5 Sectors**



#### Performance (NAV Movement) 31st January 2021 ₹ 14,410 Axis Flexi Cap Fund^^ - Regular Plan - Growth Nifty 500 TRI Index 20th November 2017 ₹ 10,000 ₹12,783 3 Years<sup>®</sup> 1 Year 5 Years@@ Since Inception Current Current Current Current Value of Value of Value of CAGR CAGR CAGR Investment of ₹ Investment of ₹ Investment of ₹ Investment 10.000/-10.000/ 10.000/-10,000/-Axis Flexi Cap Fund^^ - Regular 11.240 12.44% 12.33% 14,169 NA NA 12.12% 14.410 Plan - Growth Option Nifty 500 TRI (Benchmark) 6.49% NA NA 15.87% 11,582 12.073 12,783 Nifty 50 TRI (Additional Benchmark) 8.70% 15.27% 11.522 12.841 NA NA 10.49% 13,755

Past performance may or may not be sustained in future. Since inception (20th November 2017). Different plans have different expense structure. Shreyash Devalkar is managing the scheme since inception and he manages 5 schemes of Axis Mutual Fund. Hitesh Das is managing the scheme since 2nd November, 2020 and he manages 12 schemes of Axis Mutual Fund. Returns greater than 1 year are Compounded Annual Growth Rates (CAGR). Face value ₹10 per unit. Please refer return table for performance of all schemes managed by the fund manager.

#### Top 10 stocks



Current Portfolio Allocation is based on the prevailing market conditions and is subject to changes depending on the fund manager's view of the equity markets.

#### **Investing facts**



Minimum **Application** 

Lumpsum ₹5000 & multiples of ₹ 1

& multiples of ₹1

change is 22nd January 2020. SIP - Systematic Investment Plan





Over 17 years of experience in financial markets.

He has been managing this fund since 20th November 2017.



### Hitesh Das

Over 10 years of experience in financial market.

He has been managing this fund since 2nd November 2020

If redeemed / switched-out within 12 months from the date of allotment, • For 10% of investments: Nil • For remaining investments: 1%. If redeemed / switched out after 12 months from the date of allotment: NIL.



Growth & Dividend (Payout/Reinvestment)



**Inception Date** 

20th November 2017

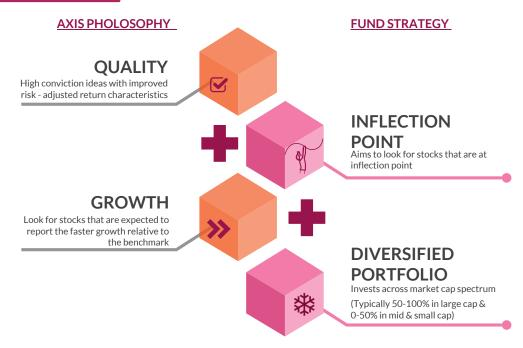
[ %]

**Entry Load** 





### Introducing: Axis Flexi Cap Fund^^



#### Returns of schemes managed by Shreyash Devalkar & Hitesh Das (As on 31st January 2021)

	Date of Inception	1 Year		3 Years <sup>@</sup>		5 Years <sup>@@</sup>		Since Inception			
		CAGR (%)	Current Value of Investment of ₹ 10,000/-	CAGR (%)	Current Value of Investment of ₹ 10,000/-	CAGR (%)	Current Value of Investment of ₹ 10,000/-	CAGR (%)	Current Value of Investment of ₹ 10,000/-		
FUNDS MANAGED BY SHREYASH DEVALKAR (Total schemes managed: 5)											
Axis Midcap Fund - Regular Plan - Growth Option	18-Feb-11	18.13%	11,808	13.73%	14,704	15.55%	20,615	17.31%	48,980		
S&P BSE Mid Cap TRI (Benchmark)		18.41%	11,835	2.44%	10,750	12.90%	18,353	11.99%	30,867		
Nifty 50 TRI (Additional Benchmark)		15.27%	11,522	8.70%	12,841	13.94%	19,214	10.99%	28,226		
Axis Equity Advantage Fund - Series 2 - Regular Plan - Growth Option	03-Aug-17	13.39%	11,335	11.47%	13,848	NA	NA	10.52%	14,180		
75% Nifty 50 TRI + 25% Crisil Composite Bond Fund Index (Benchmark)		15.32%	11,528	9.39%	13,088	NA	NA	10.31%	14,088		
Nifty 50 TRI (Additional Benchmark)		15.27%	11,522	8.70%	12,841	NA	NA	10.52%	14,184		
Axis Bluechip Fund - Regular Plan - Growth Option	05-Jan-10	13.16%	11,312	12.47%	14,224	15.02%	20,149	12.39%	36,470		
Nifty 50 TRI (Benchmark)		15.27%	11,522	8.70%	12,841	13.94%	19,214	10.27%	29,525		
S&P BSE Sensex TRI (Additional Benchmark)		15.09%	11,505	10.08%	13,336	14.65%	19,826	10.60%	30,532		
Axis Flexi Cap Fund^^ - Regular Plan - Growth Option	20-Nov-17	12.44%	11,240	12.33%	14,169	NA	NA	12.12%	14,410		
Nifty 500 TRI (Benchmark)		15.87%	11,582	6.49%	12,073	NA	NA	7.99%	12,783		
Nifty 50 TRI (Additional Benchmark)		15.27%	11,522	8.70%	12,841	NA	NA	10.49%	13,755		
Axis Equity Advantage Fund - Series 1 - Regular Plan - Growth Option	25-May-17	9.92%	10,989	9.28%	13,046	NA	NA	10.03%	14,220		
75% Nifty 50 TRI + 25% Crisil Composite Bond Fund Index (Benchmark)		15.32%	11,528	9.39%	13,088	NA	NA	11.29%	14,830		
Nifty 50 TRI (Additional Benchmark)		15.27%	11,522	8.70%	12,841	NA	NA	11.71%	15,040		

	Date of Inception	1 Year		3 Years <sup>@</sup>		5 Years <sup>@@</sup>		Since Inception	
		CAGR (%)	Current Value of Investment of ₹ 10,000/-	CAGR (%)	Current Value of Investment of ₹ 10,000/-	CAGR (%)	Current Value of Investment of ₹ 10,000/-	CAGR (%)	Current Value of Investment of ₹ 10,000/-
HITESH DAS (Total schemes managed: 12)									
Top 3 Funds									
Axis Midcap Fund - Regular Plan - Growth Option	18-Feb-11	18.13%	11,808	13.73%	14,704	15.55%	20,615	17.31%	48,980
S&P BSE Mid Cap TRI (Benchmark)		18.41%	11,835	2.44%	10,750	12.90%	18,353	11.99%	30,867
Nifty 50 TRI (Additional Benchmark)		15.27%	11,522	8.70%	12,841	13.94%	19,214	10.99%	28,226
Axis Growth Opportunities Fund - Regular Plan - Growth Option	22-Oct-18	17.26%	11,721	NA	NA	NA	NA	17.29%	14,370
NIFTY Large Midcap 250 TRI (Benchmark)		17.31%	11,726	NA	NA	NA	NA	14.90%	13,714
Nifty 50 TRI (Additional Benchmark)		15.27%	11,522	NA	NA	NA	NA	14.69%	13,656
Axis Bluechip Fund - Regular Plan - Growth Option	05-Jan-10	13.16%	11,312	12.47%	14,224	15.02%	20,149	12.39%	36,470
Nifty 50 TRI (Benchmark)		15.27%	11,522	8.70%	12,841	13.94%	19,214	10.27%	29,525
S&P BSE Sensex TRI (Additional Benchmark)		15.09%	11,505	10.08%	13,336	14.65%	19,826	10.60%	30,532
Bottom 3 Funds									
Axis Retirement Savings Fund - Aggressive Plan - Regular Plan - Growth Option	20-Dec-19	9.95%	10,992	NA	NA	NA	NA	10.64%	11,190
NIFTY 50 Hybrid Composite Debt 70:30 Index (Benchmark)		16.09%	11,604	NA	NA	NA	NA	12.75%	11,428
Nifty 50 TRI (Additional Benchmark)		15.27%	11,522	NA	NA	NA	NA	11.02%	11,233
Axis Retirement Savings Fund - Dynamic Plan - Regular Plan - Growth Option	20-Dec-19	11.69%	11,166	NA	NA	NA	NA	11.61%	11,300
NIFTY 50 Hybrid Composite Debt 65:35 Index (Benchmark)		16.05%	11,600	NA	NA	NA	NA	12.89%	11,444
Nifty 50 TRI (Additional Benchmark)		15.27%	11,522	NA	NA	NA	NA	11.02%	11,233
Axis Focused 25 Fund - Regular Plan - Growth Option	29-Jun-12	12.13%	11,210	9.79%	13,232	16.20%	21,198	15.78%	35,210
Nifty 50 TRI (Benchmark)		15.27%	11,522	8.70%	12,841	13.94%	19,214	13.03%	28,648
S&P BSE 200 TRI (Additional Benchmark)		16.51%	11,646	7.75%	12,506	14.11%	19,360	13.82%	30,412

#### Only for distributors/advisors and their clients.

Data as on 31st January 2021.

@The performance data for 3 years & 5 years period has not been provided, since scheme is in existence for less than 3 years. @@The performance data for 5 years period has not been provided, since scheme is in existence for less than 5 years. ^^Name of Axis Multicap Fund has been changed to Axis Flexi Cap Fund w.e.f. January 30, 2021.

Past performance may or may not be sustained in future. Calculations are based on Regular Plan - Growth Option NAV and Direct Plan - Growth Option NAV, as applicable. Different plans have different expense structure. Face value is  $\overline{\phantom{a}}$ . 10 per unit.

The above data excludes performance of Fixed Maturity Plans and all the schemes which have not completed a year.

Shreyash Devalkar is managing Axis Bluechip Fund, Axis Midcap Fund since 23rd November 2016, Axis Equity Advantage Fund - Series 1 and Axis Equity Advantage Fund - Series 2 since inception and Axis Flexi Cap Fund^^ since 20th November 2017.

Hitesh Das is managing Axis Growth Opportunities Fund, Axis Retirement Savings Fund - which includes Aggressive plan, Dynamic plan and Conservative plan, Axis ESG Equity Fund, Axis Global Equity Alpha FoF & & Axis Special Situations Fund since inception. He also manages Axis Bluechip Fund, Axis Focused 25 Fund, Axis Flexi Cap Fund^^ since 2nd November 2020. He also manages Axis Mid cap Fund & Axis Small Cap Fund since 18th December 2020.

Market caps are defined as per SEBI regulations as below: a. Large Cap: 1st -100th company in terms of full market capitalization. b. Mid Cap: 101st -250th company in terms of full market capitalization. c. Small Cap: 251st company onwards in terms of full market capitalization

Disclaimer: Sector(s) / Stock(s) / Issuer(s) mentioned above are for the purpose of disclosure of the portfolio of the Scheme(s) and should not be construed as recommendation. The fund manager(s) may or may not choose to hold the stock mentioned, from time to time. Investors are requested to consult their financial, tax and other advisors before taking any investment decision(s).

Statutory Details: Axis Mutual Fund has been established as a Trust under the Indian Trusts Act, 1882, sponsored by Axis Bank Ltd. (liability restricted to ₹1 lakh). Trustee: Axis Mutual Fund Trustee Ltd.

Investment Manager: Axis Asset Management Co. Ltd. (the AMC). Risk Factors: Axis Bank Ltd. is not liable or responsible for any loss or shortfall resulting from the operation of the scheme.

Mutual Fund investments are subject to market risks, read all scheme related documents carefully.

#### **AXIS FLEXI CAP FUND^^**

(An open ended dynamic equity scheme investing across large cap, mid cap, small cap stocks)

This product is suitable for investors who are seeking\*:

- Capital appreciation over medium to long term.
- · Investment in a dynamic mix of equity and equity related instruments across market capitalization.
- \*Investors should consult their financial advisers if in Investors understand that their principal doubt about whether the product is suitable for them.



will be at Very High Risk

Distributed by